Advanced Structural Pruning



By Kananí Morrís, ISA Certífied Arboríst

Live Oak With Poor Structure

· THREE MAJOR INCLUSIONS

• DEFECTS COMPRISED 70% OF THE CANOPY

• ONE LARGE CODOMINATE STEMREMOVED IN NOVEMBER 2011



Formulate a Plan

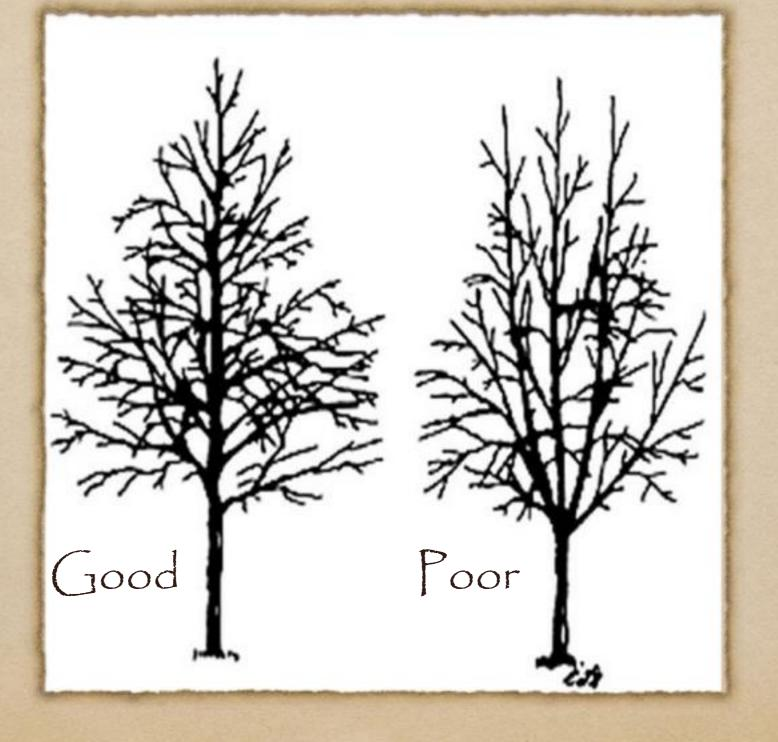
IDENTIFY A CENTRAL LEADER

REMOVE INCLUDED
 CODOMINATE STEMS
 AND INCLUDED
 SCAFFOLD BRANCHES

 SUBORDINATE THE REMAINING SCAFFOLD BRANCHES

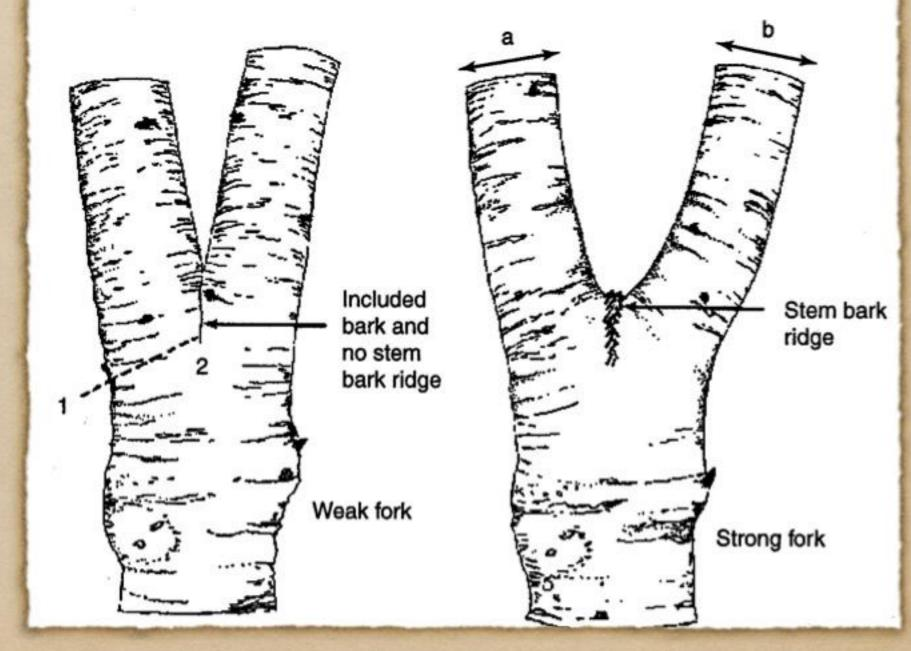


Defined Central Leader

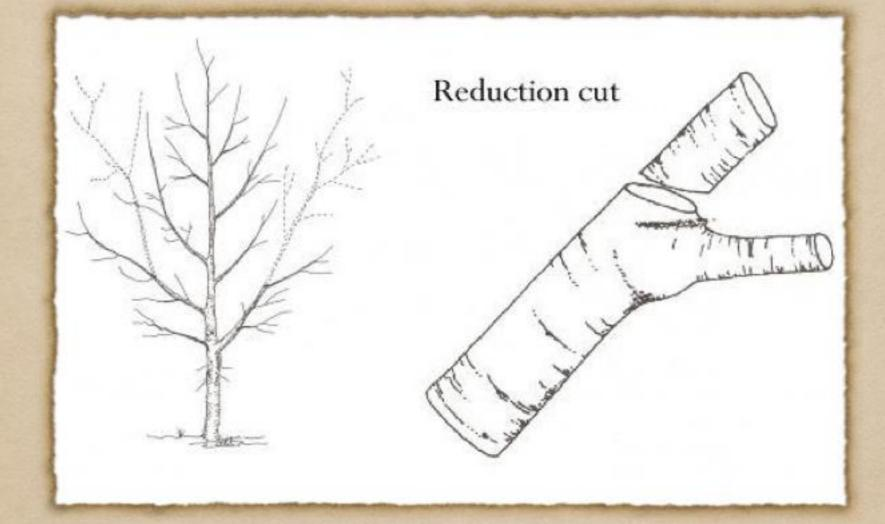


Codominant Stems

Two codominant stems




Subordination



• <u>REDUCTION CUT</u>-SHORTENSTHE LENGTHOF THE STEMBY CUTTING BACK TO A LATERAL.

Lower & Middle Inclusions





Middle & Upper Inclusions



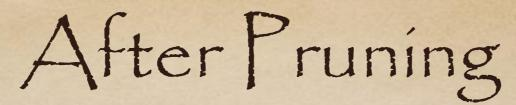
Execute Pruning Plan

· IDENTIFY A CENTRAL LEADER

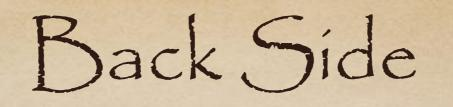
 REMOVE INCLUDED CODOMINATE STEMS AND INCLUDED SCAFFOLD BRANCHES

· SUBORDINATE THE REMAINING SCAFFOLD BRANCHES









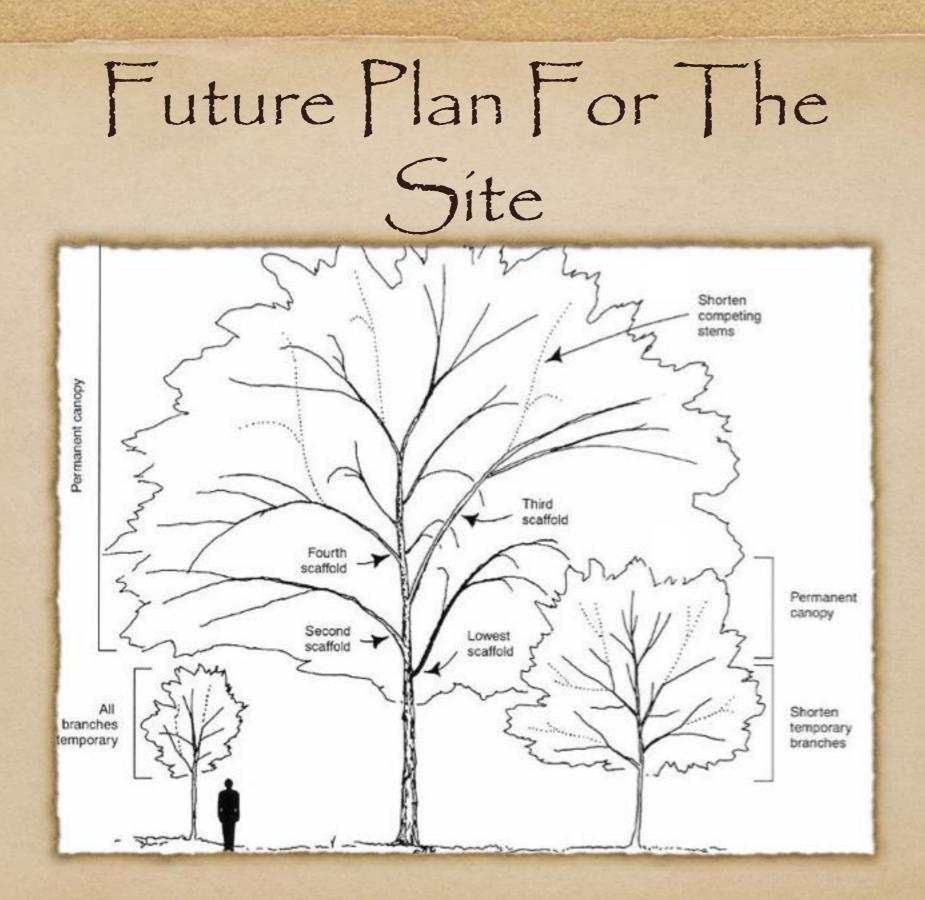


Branch Removal Cuts





Part 2 Future Plan & Internal Health



Permanent Branch Selection



Internal Tree Health



Seven Days After Injection



Complete Leaf Drop

· ALLLEAVES FELLINA48 HOURPERIOD

NEWBUDS FORMING

· 2 WEEKS BEFORE NEIGHBORING TREES



New Bud Formation



Two Weeks Later



6 Weeks From Injection



Completed Leaf Formation

- NEW GROWTH STARTING ON THE BARE SIDE
- · ORGANIZED GROWTHOFNEW SHOOTS
- · LOWER CANOPY REQUIRES A CROWN RAISING



New Shoot Growth



Three Months Later



Shoot Growth

• 2 WEEKSAFTER APPLYING TOPSOIL AROUND THE FRONTYARD

- 18 INCHESOFNEW SHOOTGROWTH
- · CROWNRAISED ONCE



Almost Three Feet of Growth



1 Year 8 Months Later



1 Year 8 Months Later



1 Year 8 Months Later




Permanent Branch Selection



Exceeds Expectations





- Dr. Ed Gilman & Traci Jo Partin, "Developing a preventative pruning program in your community: Young trees", pgs. 30, 52.
 (http://hort.ifas.ufl.edu/woody/powerpoints/pruning_young.ppt)
- Dr. Ed Gilman, "Tree structure", p. 17.
 (http://hort.ifas.ufl.edu/woody/powerpoints/treestructure.ppt)
- Dr. Ed Gilman & Amanda Bisson, "Developing a preventative pruning program in your community: Young trees", p. 33.
 (http://hort.ifas.ufl.edu/woody/powerpoints/pruning_mature.ppt)
- Arborjet,
 (<u>http://shop.arborjet.com/ProductDetails.asp?ProductCode=070%2D00</u>
 10)